ELKRIDGE

A HIGHER LEVEL OF EXPECTATIONS!









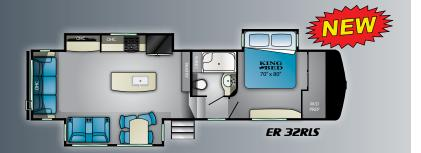
Visit HEARTLAND on:

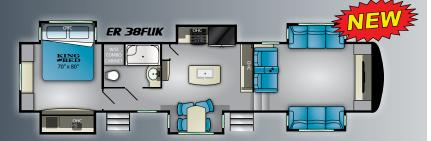


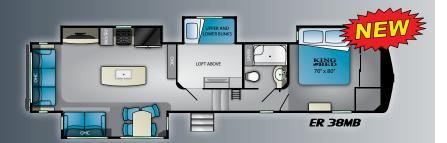


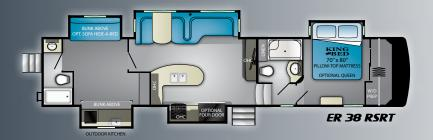


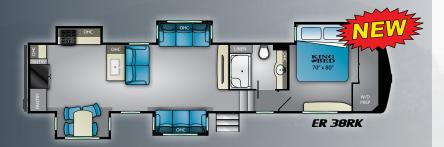












MODEL	32RLS	38FLIK	38MB	38RSRT	38RK
LENGTH	35′ 9″	41′ 3″	41′ 5″	40′ 5″	42′1″
DRY	12,000	13,460	13,210	13,525	12,960
HITCH	2,260	3,000	2,470	2,620	2,540
AXLE	16,000	16,000	16,000	16,000	16,000
HEIGHT	13′3″	13′ 3″	13′3″	13′ 3″	13′ 3″
AWNING	16′	20′	20′	21′	17′
TANKS	65 ^F 90 ^G 45 ^B	54 ^F 90 ^G 45 ^B	65 ^F 90 ^G 45 ^B	65 ^F 135 ^G 90 ^B	65 ^F 90 ^G 45 ^B

Note: Overall Length defined as tow point (King pin for 5th wheel trailers) to rear bumper It does not include the rear ladder. Add 9" w/ Extended Pin Box

CONSTRUCTION:

Sidewall Construction

- Laminated fiberglass sidewall w/Azdel
- Welded aircraft aluminum structure
- Multi-layer with block foam insulation
- R11 insulation

Roof Construction

- 5" attic trusses for extra strength
- One-piece walkable roof material
- R40 insulation

Frame / Floor / Underbelly Construction

- 10" I-beam powder coated steel
- 5/8" Seamless deck floor
- Seamless corrugated and underbelly material
- Heated and enclosed underbelly
- Flex foil insulation (R-38)

Tires / Axles/ Suspension

- 16" Tires with aluminum rims and leaf springs
- Spare tire and carrier
- Mor/Ryde 3000 suspension
- 2" x 12" Nev-R-Adjust brakes by Dexter
- 7,000 lb. Dexter axles with E-Z Lube hubs

Exterior Features

- 6 point hydraulic level up
- Painted aerodynamic style fiberglass front cap with LED lights
- Tight Turn Technology front cap
- Large exterior storage fully lined with entertainment prep
- Insulated slam style cargo doors with magnetic hold backs
- Hydraulic front landing gear
- Electric rear stabilizer jacks
- Tinted safety glass windows with UV protection
- Exterior speakers
- Extended pin box
- Large entry assist grab handle
- Rear ladder
- Aluminum tread entry step
- Deluxe power exterior awning with LED light
- Universal Docking Center (UDC) All system hook-ups in one convenient and concealed compartment
 - Black tank flush system
 - City water hook up with high pressure fresh tank fill
 - Exterior shower with hot & cold water
 - Satellite and antenna connections
 - All tank pull handles
 - Winterization valves

Interior / Kitchen Features

- LED lighting throughout
- Designer cabinets with spring loaded hidden hinges
- Full extension steel ball-bearing drawer guides
- Solid surface countertop
- 14.9 cu. ft. residential stainless steel refrigerator
- Deep stainless steel kitchen sink
- Recessed three burner cook top with oven
- Residential microwave oven

- Free standing dinette with four chairs
- Cold crack resistant flooring
- 12 gallon water heater
- Ducted 2nd A/C

Living Room

- Night shades throughout
- Decorative glass inserts in overheads
- Ceiling fan
- Theater seats (select models)
- Tri-fold sleeping sofa (most models)

Bedroom

- Bedroom slide out with under bed storage
- Walk-in wardrobe
- Stackable washer dryer closet
- 6' 4" Bedroom ceiling height

Reading lights over the bed

Bath Area

- Porcelain commode with foot flush
- Power roof vent
- Heat and A/C duct
- Spacious medicine cabinet
- Large lavatory sink

Safety Features

- Smoke detectors
- Fire extinguisher
- LP gas & CO2 detector inside unit
- Break away switch
- All safety glass windows
- 120V GFI protected outlets
- Emergency egress windows

OPTIONAL EQUIPMENT:

Exterior

Generator prep

Interior

- Bedroom TV
- Booth dinette IPO free standing
- Salon style sofa IPO free standing dinette and sleeper sofa (38RSRT only)
- Queen bed
- Stainless steel 4 Door Refrigerator 12Cu.
- 70" Tri-fold sofa in place of rear bunk (some models)

Heating and Cooling

- Dual pane windows
- Cold climate package





• Fiberglass that is laminated to a substrate. We then laminate a second layer of vapor barrier substrate, to ensure the walls are straight and smooth, and helps eliminate thermal transfer. The layers are staggered during this process for added strength, durability and a smoother finish. The welded aluminum structure is then filled with block foam insulation and finished with a **5** substrate covered in a **6** decorative wall vinyl.







Over 40 men and women located in a dedicated facility servicing our customers every day. With a dealer network of over 400 locations across the U.S. and Canada, you're never far from an authorized Heartland dealer.

HEARTLAND PROUDLY PARTNERS WITH THE HIGHEST QUALITY VENDORS: North American MIOULDINGS A Z D E L ONBOARD LAMILUX FINEST EXTERIOR SIDING North American Forest Products, Inc. THETFERD NORCOLD

BENEFITS OF PURCHASING YOUR RV LOCALLY:

- You enjoy valuable relationship building with Dealer Representatives, close to your home, who will explain the features and benefits of the product.
- You receive a full product orientation prior to delivery, which includes hands-on directions for many of the coach's systems and functions. You are also introduced to the Dealership's Service/Parts/Warranty personnel who are ready to help you with any issues you may encounter, now and in the future.
- You enjoy customer PRIORITY. Dealerships generally service their purchasing customers first others may experience long delays and missed opportunities to use their RV. What is it worth for you to have a dealership's full attention and help you when you need service in a timely manner?
- Valuable TAX dollars and jobs stay in YOUR community which pay for your roads, schools, police and fire departments.



DON'T UNDERESTIMATE CUSTOMER SERVICE & PERSONAL CARE!



For Canadian Residents: If you purchase an RV out-of-country, there are additional fees, taxes and inspections that must be met before bringing your product home. Your local Canadian dealers are experts in these provisions.



Community. Convenience. Close-to-home.



Where you purchase your recreational vehicle is ultimately your decision but Heartland urges you to consider buying at your local dealer. Dealers are part of your community, providing jobs and contributing to your local economy. These dealers are under obligation to provide warranty service for products they sell, but are not legally required to service products purchased from other dealers. At some point, you may need to return to the dealer you buy from - why not stay close to home? After all, home is where your Heartland is!

www.HEARTLANDRVS.com









Product information is as accurate as possible as of the date of publication of this brochure. Due to Heartland's commitment to continuous product improvement - floorplans, materials, components, features, measurements, specifications, options, etc. are subject to change at any time without notice or obligation. In certain conditions some additional equipment may be needed. Photos may show optional equipment or props used for photography purposes only.

Heartland has listed the approximate base weight of the trailer without the optional equipment included. Optional equipment will impact the weight of the trailer. Please locate the weight sticker attached to the trailer you are considering for the most accurate trailer weight.

Tow Vehicle Caution: Owners of Heartland recreational vehicles are solely responsible for the selection and proper use of tow vehicles. All customers should consult with a motor vehicle manufacturer or their dealer concerning the purchase and use of suitable tow vehicles for Heartland products. Heartland disclaims any liability or damages suffered as a result of the selection, operation, use or misuse of a tow vehicle. Heartland's limited warranty does not cover damage to the recreational vehicle or the tow vehicle as a result of the selection of the tow vehicle.

20,000 Litho 1/20



Heartland Recreational Vehicles 2831 Dexter Drive Elkhart, Indiana 46514 574-262-5992 Your Authorized Heartland Dealer: